Applying to Ontario's Universities

101 Application for Ontario High School Students

www.ouac.on.ca/ouac-101



Step 1: Get Your OUAC Access Codes

Your access codes include a:

•Temporary PIN •School Number •Student Number

These codes allow you to access your 101 application.

Your PIN is confidential! Don't share it with anyone else.

Step 2: Research Your University Options

- Visit **OUInfo** (<u>www.ontariouniversitiesinfo.ca</u>) to see what each university has to offer.
- Read the 101 Application Guide (available at <u>www.ouac.on.ca/guide/101-guide</u>) for up-to-date information about universities and their programs.
- Check out university publications and websites.
- Talk to counsellors, family, teachers and friends.
- Write down your program choices and codes and keep them handy.

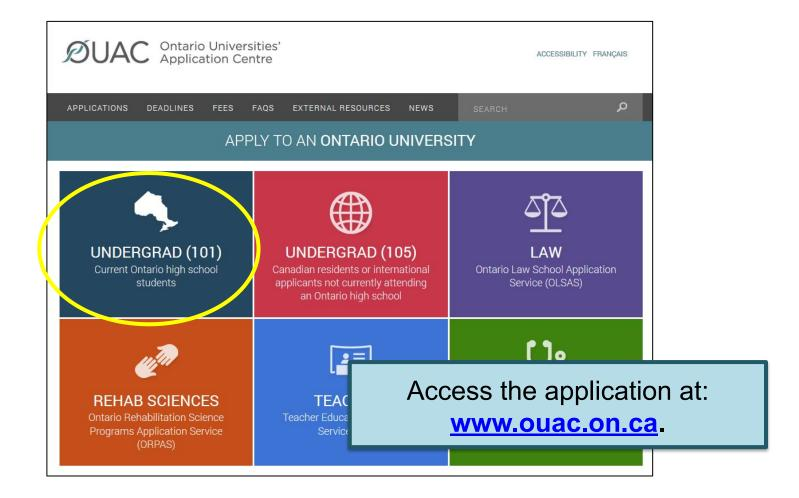


Step 3: Mark Your Calendar

- **October/November 2022:** Receive your access codes for the 101 application.
- January 12, 2023: Deadline to submit your completed application to the OUAC.
- May 29, 2023: Last day you can expect a response from an Ontario university if you applied by the January 12 deadline.
- June 1, 2023: The earliest day you may be required to respond to an offer and give a financial commitment (e.g., registration or residence deposit).



Step 4: Apply!



Let's Get Started!

APPLY TO AN UNDERGRADUATE PROGRAM

For applicants currently attending an Ontario high school

Home » Current Ontario High School Students (101)

101 Criteria

Is this the right application for me? Answer a few short questions to make sure you are applying with the right undergraduate application.

Do you meet all of the following requirements?

- · You are taking courses during the day at an Ontario high school semester and graduated students returning to upgrade 1 or more
- · You have not, at any point, been out of high school for more than
- · You will have received or expect to receive your Ontario Seconda courses at the end of the current year.
- You have not attended a postsecondary institution (college/univ
- You are applying to the first year of an undergraduate degree program or optional program at an optional program. university.
- · You are under 21 years of age.

101 Application

Deadline: January XX, 20XX Review Important Dates for more deadlines.

GO TO APPLICATION DROWSE PROGRAMS

Access the application at: www.ouac.on.ca/ouac-101.

Creating an Account For the First Time

DUAC Ontario Universities' Application Centre

2023 Entry

Undergraduate

Log In

You are not logged in. Log in.

Log in with the username and password you created for your OUAC Account.

Do not use someone else's account.

Note: Do not create more than 1 account. If you created an OUAC account but do not remember your login information, click "Recover your username". You reset your password.

* Required field

+ Username 🕜

Recover your username

Password

Forgot your password?

Log In

Create Assess

If this is your first time filling out an Ontario university application, visit: Create My OUAC Account

The first time you log in you will need to create an OUAC account.

DUAC Ontario Universities' Application Centre

Accessibility Français Print

Your OUAC Account

Create My OUAC Account

If this is your first time logging in, you need to create your OUAC Account. You will use your username and password to apply to all OUAC applications from now on.

Note: Do not create more than 1 account or take over an account created by someone else.

* Required field

+ First/Given Name

Middle Name(s)

+ Last/Family Name

* Date of Birth (Format: yyyy-mm-dd)

Enter Your Email Address

We will send a verification email to this email address. If you do not receive a verification email, go to "My OUAC Account" in your application and click "Re-send Verification Email".

Note: You will not be able to submit your application until you verify your email address.

Email Address

* Confirm Email

Create a Username and Password

Note: Create a username that is personal and that you can remember. We recommend that you do not use any previous OUAC identification numbers (e.g., an old OUAC Reference Number or IT number). Do not use accented characters (e.g., é, è, ê, ë).

Username

+ Password

0

+ Confirm Password

Create Your Username and Password

Create a username that is easy for you to remember. You will use it to apply to all OUAC applications from now on.

Get Started Page

Undergraduate

Get Started

Answer these questions to get started with your application.

Current Ontario high school students: Do not continue unless you have received your access codes from your guidance counsellor. Once you have them, log back in with the OUAC username and password you just created.

	-							-		
	R	0	п	11	48	10	n l	11	0	d
-	1.5	c	ч	u		C	u		C	i u

High School Status I am currently enrolled in an Ontario secondary school. Note: International students attending schools approved to offer credits toward the Ontario Secondary School Diploma (OSSD) should answer "Yes". Yes Find My High School * High School Name ? 		
Note: International students attending schools approved to offer credits toward the Ontario Secondary School Diploma (OSSD) should answer "Yes". Yes V Find My High School	High School Status	
	Note: International students atten School Diploma (OSSD) should an	ling schools approved to offer credits toward the Ontario Secondary
High School Name 7	Find My High School	
	 High School Name Ø 	
Choose Institution	Choose Institution *	

Answer questions about your academic background.

Welcome Page

Welcome

Read important 101 news and reminders.

Search FAQs.

This application is only for current Ontario high school students who are applying to start undergraduate study in January-September). All application fees are non-refundable.

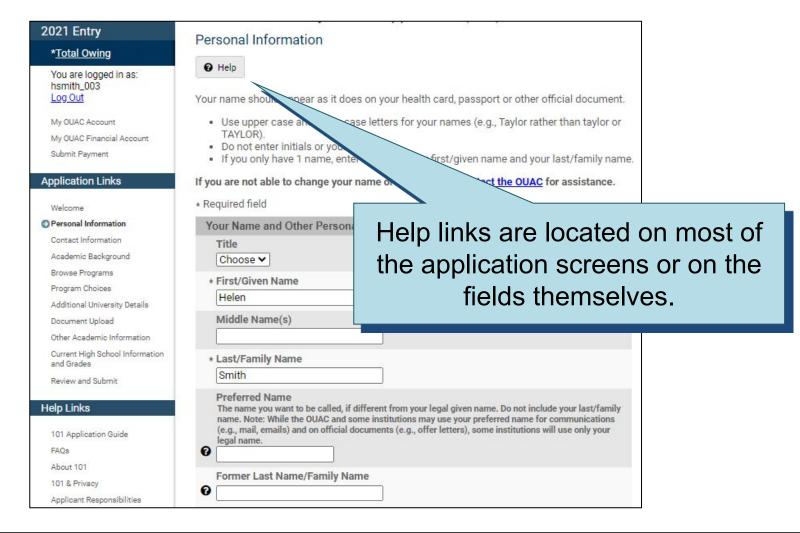
If you have chosen the wrong application, return to the OUAC website to select another.

Here are some helpful tips to get you started:

- You will need your Application Access Code Letter with your school information and PIN.
 Please see your guidance office if you do not have your letter.
- Use the "Application Links" menu to work through the application. You can complete the application in any order.
- · Click "Review and Submit" at any time to review your information.
- Before you submit your application, you can log out and return to it at any time to review and/or change information you have saved.
- After 20 minutes of inactivity, you will automatically be logged out of your application.
 Please be advised that your changes will not be saved.

Review the helpful tips on the Welcome page.

Navigating the 101 Application



Add Personal and Contact Info

name

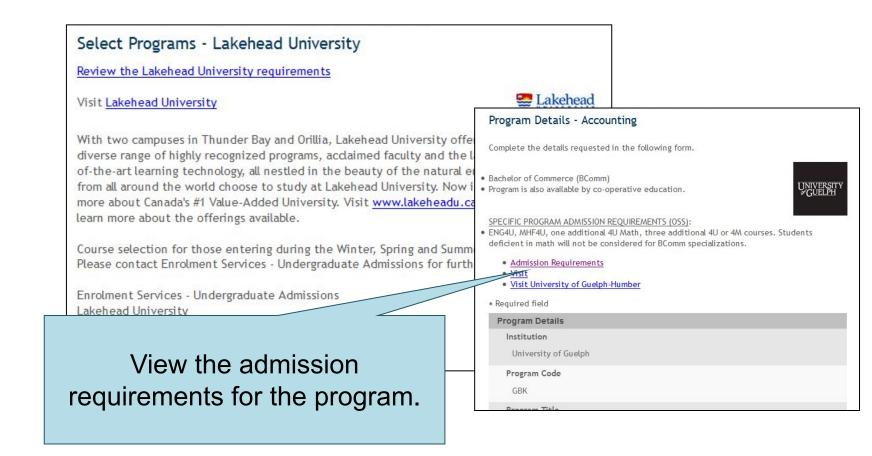
Personal Information					
Help					
Your name should appear as it does on your her	alth card, passport or	other official document.			
 Use upper case and lower case letters for TAYLOR). Do not enter initials or your nickname. 	Contact Inform	nation			
 If you only have 1 name, enter it as both y 	Required: 1 home	address, 1 mailing addres	ss and 1 phone number.		
If you are not able to change your name or dat	My Email		Status	Actions	
* Required field	email@email.con	n	Not Verified		
Your Name and Other Personal Information					
Title Choose ✔				Re-send Verifi- cation Email	
* First/Given Name					
Helen					
Middle Name(s)	Address Type	My Addresses		Actions	
	Home	Required		O Add	
* Last/Family Name					
Smith	Mailing	Required		O Add	
Preferred Name The name you want to be called, if different from y name. Note: While the OUAC and some institution (e.g., mail, emails) and on official documents (e.g.	offer letters), some insti	tutions will use only your legal		V Adu	

Select Your Programs

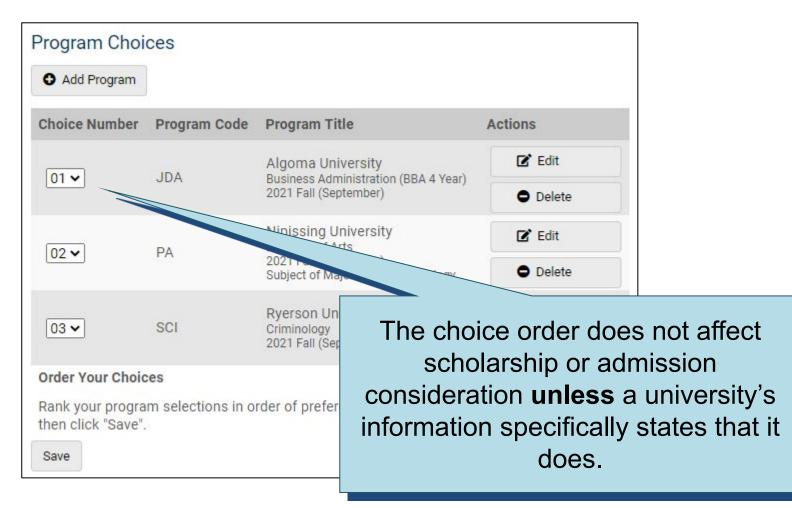
Select Programs		
You may browse through program information using one of the	se starting points:	
Program Category		
By University		
By Geographic Area	You can search for	
Search by Program Code If you have done your research and know exactly which program enter the codes here:	programs by categ by entering a progr code.	•
Program Code Search		

After You Have Selected a Program

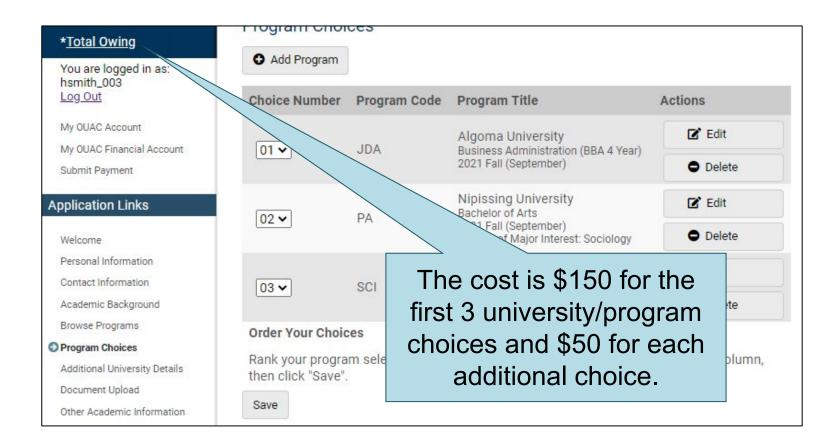
Complete the program details for each program selected.



Order Your Choices



Fees



Document Upload

N/A

Carleton University

Document Upload - I	nformation	
You may upload proof of si application. These docume	tatus in Canada and/or other types of documents to ents are not mandatory .	support your
 universities. Do not upload docum further documentatio Do not send different as a separate PDF file Upload PDF files only 	document types in the same PDF file. Upload each e. with a maximum size of 5 MB. cuments that are not on this list, as we will not prod	will notify you if document type
University	Document Type	You can upload
Algoma University	 Unofficial Exam Result Unofficial Credential Evaluation 	documents that support your application, as
Brock University	• N/A	required by your

DUAC Ontario Universities' Application Centre

university choices.

Answer Questions

You must complete the Additional University Details and Other Academic Information sections.

Additional University Details	Other Academic Information
Select a year only if you have applied to 1 a applied, leave this section blank.	Help Required field
* Required field	Other Academic Information
Algoma University	* My total number of years in Ontario high schools (including current school year) Choose
Previous Year Applied Choose a year 🗸	My total number of years in a Canadian high school, not including Ontario If this question does not apply to you, choose "Not Applicable". Choose
Nipissing University	* My total number of years in an English-language school system outside of Canada
Previous Year Applied Choose a year V	If this question does not apply to you, choose "Not Applicable".
Ryerson University	In which country? Choose
Previous Year Applied Choose a year V	My International Baccalaureate (IB) program type (if applicable) Choose
Save	I intend to write (or have already written) an Advanced Placement exam by June of the current school year. AP exams are administered by The College Board in the United States. Choose

Current High School Info/Grades

Please monitor and report errors to your guidance counsellor.

Current High School Information and Grades Your high school has provided us with your applicable academic data throughout the year. Review your academic information carefully and inform your guidance counsellor if changes are required. Only your Grade 11-12 courses are reported to the OUAC (your Grade 9-10 courses will not be listed). Note: If there is no information listed on this page, please continue to submit your application and contact your guidance counsellor. **My High School Information** School Number 999999 This screen is School Name OUAC Grades read-only. **Diploma Status** Unknown

Submitting Your Application

Review and Submit

Please review your information:

- Correct any errors or warnings by returning to the appropriate section of your application.
- Once satisfied that your information is accurate, read the "Applicant's Declaration".
- Click "I Verify and Agree" to proceed to payment.

Once you have successfully submitted your application, you will receive an OUAC Reference Number.

Warnings

• 5251: Make sure you entered your name correctly. Do not use all capital letters.

This information was provided in Personal Information:

Click to proceed t	0
the payment	
screen.	
	the payment

Paying for Your Application (1 of 2)

You can pay by the following methods:

1. VISA, MasterCard, American Express, VISA Debit or Debit MasterCard:

You will need the card number, expiry date and CVV, CVC or CID number.

2. Online Banking:

You will receive a bill payment account number from the OUAC when you submit your application.

3. Flywire:

For international payments only. You can pay the Canadian dollar fees in the currency of your choice.

Paying for Your Application (2 of 2)

Payment Options		Once you choose your method of payment
 Credit/Debit Card (VISA, MasterCa Important: Do not click the "Back" bu More 	you will receive your	
○ Online Banking (Canadian banks a business days.	and credit unions only). This p	
 More Flywire (For international payment 	ts only)	
 More Continue 	proces	UAC cannot s your
		ation without

Finishing

- On the Complete page, print the screen displaying your OUAC Reference Number (2023-XXXXX) and instructions. You will also receive an email.
- Record your OUAC Reference Number, as you will need to include it when communicating with the OUAC and the universities.

Complete

I de the your application has been submitted. Your OUAC Reference Number is: (010112.

Your application will be forwarded to your university choice(s) once the application service fee is successfully processed. All fees are non-refundable.



Reset Your Password

Forgot Your Password?

Enter the username and email address associated with your OUAC Account. We will email you a link to reset your password.

Note: If you are experiencing problems logging in, clear your cookies/cache and retry before you reset your password.

-					1	-	1.1
	Ω	п	111	ro	α	fie	10
 1.7	6	ч	u	10	u	III C	10

* Username			
Recover your usernar	ne		
* Email Address			
Reset Password	Cancel		

Need Assistance?

Read the 101 Application Guide and the FAQ section on our website at: www.ouac.on.ca/faq-application/101.

Contact us: OUAC 170 Research Lane Guelph ON N1G 5E2

Telephone: 519-823-1063 Fax: 519-823-5232 Email: <u>101sup@ouac.on.ca</u>

Website: <u>www.ouac.on.ca/ouac-101</u>



Final announcements...

* Record important application dates and information in a place that is secure and easy for you to find and access

* Book a guidance appointment if you require assistance with the application and/or post-secondary decision making processs

*SHSM students who have attended this workshop can use this event as a "Reach Ahead Experience" by self reporting it on the SHSM Google Classroom